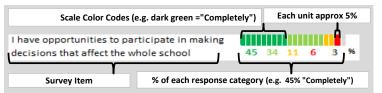
HOW TO READ THIS REPORT



MEASURE SCORES

- Scores are calculated by aggregating the response items in that measure, giving more weight to those reponse items that are harder to agree with.
- · Because schools are compared to other schools in the district, performance may be labeled "weak" despite having a majority of positive responses to individual items.

SCORE SCALE 80-100 VERY STRONG STRONG NEUTRAL WFAK

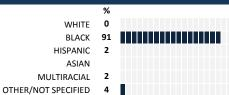
0-19 VERY WEAK

RESPONSE RATE

My School's Response Rate 62%

- Results not reported for schools with a response rate less than 30%.
- · Response rate estimated by dividing the school's April 2015 enrollment by total number of children parents report having at the school.

SURVEYED PARENT RACE



SCHOOL RECOMMENDATION

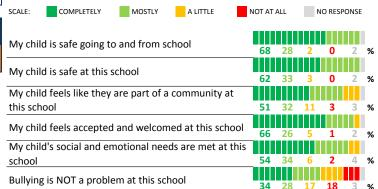
How likely are parents to recommend this school, on a scale of 1 to 10?

My School's Average Score

8.1

SCHOOL SAFETY

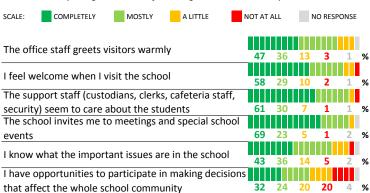
How much do you agree with the following statements about your child's school?



SCHOOL COMMUNITY

My School's Score 33	WEAK
----------------------	------

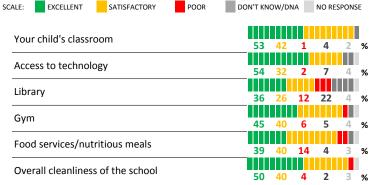
How much do you agree with the following statements about your child's school?



QUALITY OF FACILITIES

My School's Score	42	NEUTRAL
-------------------	----	---------

How would you rate the quality of the following facilities at your school?



PARENT-TEACHER PARTNERSHIP

How much do you agree with the following statements about your child's						
teacher?						
SCALE: COMPLETELY MOSTLY A LITTLE	NOT AT	ALL	N	IO RESF	ONSE	
The teacher(s) respects me						
The teacher(s) respects the	89	8	1	0	1	%
The teacher(s) does his or her best to help my child						
learn	82	15	2	0	2	%
The teacher(s) always has my child's best interest in						
mind	80	15	2	0	2	%
I am comfortable sharing my concerns with this			Ш	Ш		
teacher(s)	80	14	4	0	2	%
						ı '
My child can learn a lot from this teacher(s)	77	20	2	0	1	%
My child will be more successful as an adult because	TÍÍI		ı in	ıŭı	ŵ	/0
•	58	30		1	2	%
of this teacher(s)	J6	30				/0
The teacher(s) let me know what they are working	Щ					
on in class	67	23	6	2	2	%
The teacher(s) contacts me personally to discuss my						
child (strengths, weaknesses)	56	26	10	7	1	%
The teacher(s) provides suggestions for how to						
support my child in school	64	22	8	4	2	%

ADDITIONAL ITEMS

How much do you agree with the following statements?

	SCALE: COMPLETELY MOSTLY A LITTLE	NOT AT ALL NO RESPONSE	
,			
	I'm happy with my child's summer learning		
,	opportunities.	34 31 15 14 5 9	%
	I feel like grading practices in this school are fair		
,	Treet like grading practices in this school are fail	42 39 15 2 2 9	%
	The children at this school respect the school staff		
,	The children at this school respect the school stair	45 44 9 2 1 9	%
	School ID - 400046 Network - Charter		

